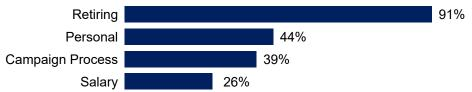
## Texas Judicial Compensation and Turnover



# Top 4 Factors that Influenced Judge's Decision to Leave Bench



Citation: Office of Court Administration Survey of Judges Who Voluntarily Left State Judicial Office, 2022-2023 Biennium

### **Comparison to Other States**

32%
0%
35-60%
39%
27%
33%

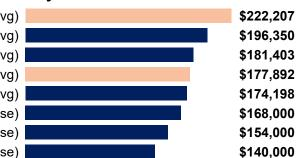
	General Jurisdiction
Number of States	50
# States with Increase	48
% States with Increase	96%
Avg \$ Increase	\$40,228
Avg % Increase	29%

Texas is one of two states that has not increased the base pay of judges since 2013. The average increase seen across the 48 other states was 29%

Citation: National Center for State Courts Judicial Salary Survey, July 2024

### **Comparison to Texas Attorneys**

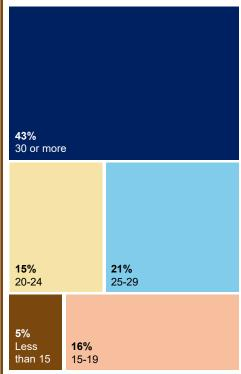




The base salary for all state judges is less than the average salary for lawyers statewide in 2023 and significantly less than the average salary for an experienced lawyer. All judicial salaries fall below the average salary of an experienced lawyer. A judge is required to have eight years of experience as an attorney.

Citation: Texas Workforce Commission Annual Wage Data, 2023

## Average Attorney Experience of a District Court Judge



#### **District Courts (avg. 29)**

The average length of licensure for a district judge is 29 years and 43% have more than 30 years of experience. While experienced judges represent a wealth of knowledge, the disproportion represents a reality that many experienced judges will retire in the near future.

Citation: Office of Court Administration Judge Profile, Sept 2024

## 2024 Judicial Compensation Commission Recommendation

Judge	30%
Supreme Court Justice	0-4: \$218,400 4-8: \$240,240 8+: \$262,080
Court of Criminal Appeals Judge	0-4: \$200,200 4-8: \$220,220 8+: \$240,240
District Judge	0-4: \$182,000 4-8: \$200,200 8+: \$218,400

#### Salaries and Rankings - Listed Alphabetically by Jurisdiction Name

The table below lists the salaries and rankings for associate justices of the courts of last resort, associate judges of intermediate appellate courts and judges of general jurisdiction trial courts. Salaries are ranked from highest to lowest, with the highest salary for each position having a rank of "1." The adjustment factor for general jurisdiction courts is available for 52 of the jurisdictions. Salaries are as of July 1, 2024.

Alabama Alaska American Samoa Arizona Arkansas	<b>Salary</b> \$189,353 \$226,200	ast Resort Rank 36	Salary	llate Court Rank	Salary	liction Court Rank	Factor	Adjusted for Cost-of-Livir Salary	Rank
Alaska American Samoa Arizona	\$189,353								
American Samoa Arizona	\$226,200		\$188,271	25	\$151,482	50	93.1	\$162,709	33
vrizona		18	\$213,701	17	\$209,157	14	131.8	\$158,693	38
	No Response		Not Applicable		\$68,675	56	Not Available		
vrkansas	\$205,000	27	\$190,000	23	\$180,000	31	102.4	\$175,781	26
	\$203,625	28	\$197,596	22	\$192,919	24	90.5	\$213,170	5
California	\$291,094	1	\$272,902	1	\$238,479	3	134.8	\$176,913	25
Colorado	\$215,904	24	\$207,351	20	\$198,798	22	111.2	\$178,775	22
Connecticut	\$222,545	21	\$209,046	19	\$201,023	21	126.2	\$159,289	37
Delaware	\$218,684	23	Not Applicable	13	\$205,600	18	109.7	\$187,420	17
District of Columbia						2			42
Iorida	\$257,900	4	Not Applicable	40	\$243,300		159.1	\$152,923	
	\$258,957	3	\$218,939	12	\$196,898	23	101.4	\$194,180	14
Georgia	\$189,112	37	\$187,990	27	\$187,796	26	93.5	\$200,851	11
Guam	\$177,000	44	Not Applicable		\$165,114	42	Not Available		
lawaii	\$239,688	10	\$222,804	9	\$217,104	8	149.2	\$145,512	47
laho	\$169,508	50	\$161,508	40	\$155,508	48	99.8	\$155,820	41
linois	\$284,948	2	\$268,190	2	\$246,099	1	99.8	\$246,592	1
ndiana	\$221,024	22	\$214,852	14	\$183,513	28	95.6	\$191,959	15
owa	\$196,692	31	\$178,253	33	\$165,959	41	97.8	\$169,692	29
(ansas	\$168,598	51	\$163,156	39	\$148,912	51	98.2	\$151,642	44
lentucky	\$170,050	48	\$163,292	38	\$156,565	47	92.5	\$169,259	30
ouisiana	\$194,427	33	\$182,007	31	\$174,988	33	97.2	\$180,029	20
laine	\$172,266	47	Not Applicable		\$161,470	43	116.8	\$138,245	51
laryland	\$226,433	16	\$213,633	18	\$204,433	19	126.4	\$161,735	35
lassachusetts	\$226,187	19	\$213,924	15	\$207,855	16	132.2	\$157,228	40
lichigan	\$181,483	43	\$186,310	28	\$172,135	36	91.1	\$188,951	16
linnesota	\$214,935	25	\$202,528	21	\$190,117	25	102.1	\$186,207	18
lississippi	\$173,800	45	\$168,467	35	\$158,000	46	88.6	\$178,330	23
lissouri	\$205,965	26	\$188,267	26	\$177,609	32	90.5	\$196,253	12
Iontana				20		52			49
	\$162,503	52	Not Applicable	10	\$148,872		104.0	\$143,146	
lebraska	\$225,055	20	\$213,803	16	\$208,176	15	100.8	\$206,524	9
levada	\$170,000	49	\$165,000	36	\$160,000	45	112.0	\$142,857	50
lew Hampshire	\$197,945	29	Not Applicable		\$185,640	27	121.6	\$152,664	43
lew Jersey	\$226,292	17	\$215,546	13	\$204,167	20	121.2	\$168,455	31
lew Mexico	\$232,606	12	\$220,979	10	\$209,914	13	100.5	\$208,870	6
lew York	\$257,500	5	\$245,100	3	\$232,600	4	112.4	\$206,940	8
lorth Carolina	\$197,802	30	\$189,621	24	\$169,125	39	95.2	\$177,652	24
lorth Dakota	\$186,484	41	Not Applicable		\$171,113	38	107.9	\$158,585	39
orthern Mariana Islands	\$126,000	55	Not Applicable		\$120,000	55	Not Available		
Dhio	\$187,805	39	\$175,045	34	\$160,975	44	92.5	\$174,027	28
Oklahoma	\$173,469	46	\$164,339	37	\$167,703	40	93.2	\$179,939	21
regon	\$188,208	38	\$184,584	30	\$174,108	35	118.6	\$146,803	46
ennsylvania	\$253,361	6	\$239,059	4	\$219,933	6	102.0	\$215,621	4
uerto Rico	\$153,519	53	\$139,563	42	\$126,875	54	102.6	\$123,660	52
hode Island	\$230,343	13	Not Applicable		\$207,384	17	127.9	\$162,145	34
outh Carolina	\$229,026	14	\$223,300	8	\$217,574	7	98.8	\$220,217	3
outh Dakota	\$194,241	34	Not Applicable	-	\$181,426	30	99.7	\$181,972	19
ennessee	\$228,132	15	\$220,548	11	\$212,940	12	92.3	\$230,704	2
exas	\$226,132	42	\$220,548	32	\$212,940	49	96.6	\$230,704	2 36
Itah									
	\$235,300	11	\$224,600	7	\$213,900	10	103.7	\$206,268	10
ermont	\$191,963	35	Not Applicable		\$182,499	29	121.2	\$150,577	45
irgin Islands	\$241,091	9	Not Applicable		\$213,992	9	Not Available		
irginia	\$243,842	8	\$225,325	6	\$213,839	11	102.5	\$208,623	7
/ashington	\$247,064	7	\$235,188	5	\$223,913	5	115.0	\$194,707	13
Vest Virginia	\$149,600	54	\$142,500	41	\$138,600	53	95.3	\$145,435	48
Visconsin	\$196,102	32	\$184,995	29	\$174,512	34	100.1	\$174,338	27
Vyoming	\$187,250	40	Not Applicable		\$171,200	37	105.2	\$162,738	32
lean		\$207	7,249	\$20	0,011	\$18	4,366		art for the
edian			3,625		0,062		3,006		NICC

\*The figures presented use the C2ER Cost-of-Living Index. The Council for Community and Economic Research-C2ER is the most widely accepted U.S. source for cost-of-living indices. C2ER does not provide cost of living index for U.S. Territories (except for San Juan, Puerto Rico). Due to the rounding of C2ER factors to the nearest hundredth for publication purposes, user calculations of our adjusted salary figures may not equate to the published totals. More detailed information can be found at <a href="http://www.c2er.org">www.c2er.org</a>.